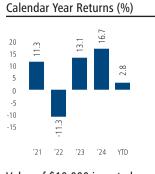


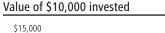
Mackenzie Balanced Allocation ETF

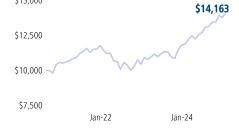
Global Balanced

Compound Annualized Returns	02/28/2025
1 Month	0.0%
3 Months	
Year-to-date	2.8%
1 Year	
2 Years	14.6%
3 Years	8 1%
3 Years Since inception (Sep. 2020)	8 7%
	0.2 /0
Regional Allocation	02/28/2025
CASH & EQUIVALENTS	
Cash & Equivalents	2.9%
OVERALL	
Canada	40.9%
United States	31.7%
Japan	3.0%
France	2.4%
United Kingdom	1.9%
Germany	1.6%
China	1.3% 1.2%
Switzerland	
Australia Other**	1.0% 12.1%
	. = , .
Total	100%
Sector Allocation	02/28/2025
Financials	13.2%
Information Technology	12.1%
Federal Bonds	8.7%
Corporates	8.5%
Provincial Bonds	8.0%
Industrials	7.1%
Foreign Fixed Income	6.4%
Consumer Discretionary	5.2%
Health Care	4.5%
Energy	4.4%
Other	19.0%
Cash & Equivalents	2.9%
Total	100%
Portfolio Managers	

Mackenzie Financial Corporation







Major Holdings	02/28/2025			
Major Holdings Represent 100.0% of the fund				
MACKENZIE US LARGE CAP EQ	26.6%			
MACKENZIE CANADIAN AGGREG	23.5%			
MACKENZIE CANADIAN EQUITY	18.0%			
MACKENZIE INTERNATIONAL E	11.4%			
MACKENZIE INVESTMENTS US	9.1%			
MACKENZIE INVESTMENTS DEV	6.2%			
MACKENZIE INVESTMENTS EME	4.2%			
MACKENZIE EMERG MKT CUR B	0.8%			
Cash, Cash Equivalents 1	0.2%			

Fund Risk Measures

Fund Risk Measure is not available for funds with a history of less than three years.

02/28/2025	Key Fund Dat	a	01/31/2025		
Ticker:			MBAL		
	NAVPS (02/28/2025):		\$115.73 million		
			\$26.01		
			554551101		
	Listing Date:	••••••	09/29/2020		
	+		+18% S&P/TSX Comp. E+4% MSCI EM+24%		
02/28/2025	Benchmark [*] :	US Ag. Bond+	niv.+9% BBG Barclays 5% BBG Barclays GDP		
\$14,163		USD)+1% J.P. N	Market ex-US (Hgd to A GBI-EM Global Core		
المر	Fund Category				
×			Quarterly		
	DRIP Eligibility		Yes		
	Management	Fee:	0.17%		
	Management Fee: Modified Duration:		6.72 year(s)		
	Yield to Maturity:		3.78%		
	Weighted Ave	rage Coupon:	3.07%		
)2/28/2025	Distribution Yi		2.90%		
ind	Price/Earnings:		21 17		
26.6% 23.5%	Price/Book:	•••••	2.75		
18.0% 11.4%	Why Invest in	this fund?			
9.1% 6.2% 4.2% 0.8%	For investors selevel of income	eeking long-term ca e. ation ETF that provic	pital growth and moderate les broad diversification by		

investing in ETFs. · Regular rebalancing helps maintain target allocations and risk levels.

Risk Tolerance

LOW	MEDIUM	HIGH



* 27% S&P500 + 18% S&P/TSX Composite + 11% MSCI EAFE + 4% MSCI Emerging Markets + 24% FTSE Canada Universe + 9% Bloomberg Barclays US Aggregate Bond + 6% Bloomberg Barclays GDP Global Aggregate Developed Market ex-US (Hgd to USD) + 1% J.P. Morgan Gov Bond Index-Emerging Markets Global Core

** Other includes currency contracts.